# MONOSEN

The precision Planter specialist



Pneumatic planter for market gardening crops



# THE SPECIALIST FOR MINI SEEDS

# STEMMING FROM MONOSEM EXPERIENCE

With the MONOSEM experience in precision planters, the MS range has been specially designed for sowing small seeds.

Simplicity, reliability, precision, robustness and versatility have, for over nearly 20 years, made the reputation of the MS range. This quality of manufacture, together with the advice from the MONOSEM specialists and the wide choice of equipment will enable you to plant with a planter which meets perfectly with your requirements.

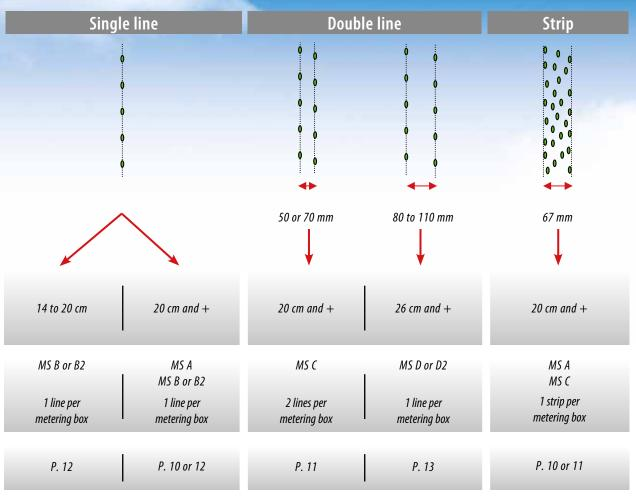
MONOSEN





SUMMARY	Pages
Planting methods	
The MS seed placement	
The metering system	
MS Metering unit	
MS A Metering unit	
MS C Metering unit	
MS B and B2 Metering units	
MS D and D2 Metering units	
The frame components	
The rigid frames	
The folding frames	
The fertilizers	
The Microsem	
The seed monitors	
Technical features	


# PLANTING METHODS



## Sowing on flat ground In the field In beds W W W W WWWW WWWW WWWW V V VVVV VVV VVVPlanting on 1 bed per passage



In the field



Sowing on ridges

Planting on 3 beds per passage

In beds



Planting in the field

Planting modes (examples)

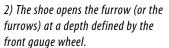
Planting on 3 beds per passage

# THE MS SEED PLACEMENT





1) The clod remover clears the future planting line of clods or stones whilst the gauge wheel presses the soil and controls the depth.





3) The intermediate press wheel\*, adjustable in pressure, presses down the seeds into the bottom of the furrow for regular and rapid plant emergence.

\*except MS versions B and D



4) The scrapers\* (retractable if necessary) scrape fine soil over the seeds.

\*except MS version B



5) The rear wheel closes the furrow around the seed for optimal seed germination.

# THE METERING SYSTEM

Quality planting depends first of all on a good metering systems. This is why MONOSEM uses all their know-how so as to propose a precise, simple and very reliable metering system. This quality of manufacture will enable you to plant the smallest seeds with great precision.





### Metering box

The metering box made from bronze ensures a perfect seal with the disc without risk of the phenomenon of static electricity.

2



### Discs

The stainless steel discs 1 mm thick are very rigid. The agitator, fixed on to the disc stiffens the unit. The changing of the discs is easily made without tools. A complete range of discs for all precision seeds is available.

3



### Scraper

The brass scraper avoids doubles. A spring on the metering box cover maintains the selector perfectly in place against the disc for optimal selection, even with small seeds.

1



Cover

The cover in alloy is specially designed for planting with a minimum of seeds. A fiber gasket provides a seal between the disc and cover.

5



### **Control** window

The distribution system is easily accessible, for both adjustments and control. A large transparent window allows for control of the selection after the selector.

6




### Air jet cleaning

After the seeds have dropped, a jet of air removes any dust and residue of seeds that could get stuck in the holes of the discs.

7



The same adjustment on all the rows due to the quality of MONOSEM manufacture!




The selection adjustment is made using a single lever which is easily accessible on the top of the metering boxes. The quality and the precision of the MS metering boxes enables an identical adjustment on all of the units.










### Accessories for planting in double lines

The MS metering boxes can plant in single line as well as double lines.

For this, the single line shoe is simply replaced by a double lines shoe, the disc with one line of holes is replaced by a disc with 2 lines of holes and a 2nd selector is added.





- One single adjustment of the 2 selectors
- Single row and double row on the same unit!

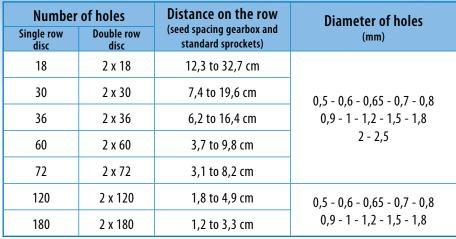


# THE METERING SYSTEM

### MAIN MS SEED DISCS



Single row disc



Please consult us for all special seed populations or hole diameters (double lines, hill dropping...)



Double row disc



Diameter of holes (mm)	Types of seeds (just given as a guide)
2,5	
2,2	Chard, pelleted lettuce
2	Asparagus, Sugar beet, Beetroot, pelleted fennel, Pelleted onion, pelleted parsnip
1,8	Cucumber, Spinach, Lentil, Melon, Radish, Black Radish
1,7	Gherkin
1,5	Paprika
1,2	Pelleted carrot, Cabage, Coriander, Unpelleted onion, Radish, Tomato
1	Brocoli, unpelleted Fennel, Mustard Pepper, Swede
0,9	Shallot, Turnip
0,8	Lambs Lettuce, Poppy
0,7	Basil, unpelleted Carrot, Chives, Parsley
0,65	Chicory, Endive
0,6	
0,5	Celery, unpelleted Lettuce

# MS METERING UNIT

The MS metering unit has been specially designed for market gardening crops. Seed drop precision, regularity of depth, emergence dynamics and the simplicity of adjustment are the main assets of the MS metering unit.







Without hopper Extension 1,5L extension



3L Hopper

The MS metering units are delivered, in standard version, with a 1,5-litre extension. If required, the units can be supplied without extension or with a 3-litre hopper.





### Shoe

The MS unit shoes can be removed and have an interchangeable tip. Different models of shoes are available according to the type of planting (single line, double lines or strip) and according to the type of soil (rounded tip, short wings, long wings,...).





### Parallelogram

The heavy-duty parallel linkage is mounted on interchangeable bushings. For soft ground, a relief spring is on option.





### Metering unit head

The MS metering unit head is equipped as standard with a manual row cut-off.





### Front gauge wheel

On MS metering units, the depth control is made with the front wheel. The wheels mounted on ball bearings, are available in different models according to your requirements and according to the version of metering unit. The depth adjustment is made using a hand wheel (10). A scale enables to check the precision of depth adjustment when planting.





### Intermediate press wheel with adjustable pressure

The MS units are equipped with intermediate press wheels for pressing the seeds down into the bottom of the furrow and also to improve the seed-to-soil contact (except MS B and D units). The pressure on the ground of this press wheel can be adjusted (11).

7



### Scrapers

The MS units are equipped with scrapers in the standard version for closing the furrow (except on MS B units). These scrapers can be individually adjusted in height and are retractable.

8



### Rear press wheel unit with adjustable pressure

Different models of wheels are proposed for closing and firming the furrow. The pressure on the ground of these wheels is adjustable (12).

9



### Relief spring (option)

For light, supple soils, a double adjustable relief spring helps to relieve the metering unit.

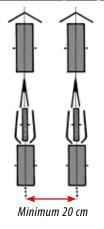


# MS A METERING UNIT

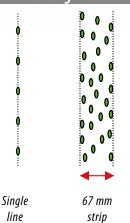
The MS A unit can be converted into a MS C unit by replacing the shoe and the disc and adding a 2nd press wheel and a 2nd selector.



### Inter-row spacings



### Planting method



### Standard equipment

- Adjustable clod remover
- Front self-cleaning 300 x 100 wheel
- 3 Narrow pointed shoe with short wings
- Narrow intermediate stainless steel press wheel with plastic scraper and adjustable pressure spring
- Intermediate scrapers individually adjusted and retracted
- 6 Rear cage wheel 250 x 120

Weight (standard metering unit only): 52 kg

Front wheel

### Additional equipment



Flat steel 210x100 or 250x105 wheel



Rear wheel

250x120 cage wheel with flat profile



Tyre for 250x120 cage wheel (standard cage wheel or with flat profile)



Concave wheel



Self-cleaning tyre for cast iron concave wheel



Flat self-cleaning 250x145 wheel



Intermediate press wheel with self-cleaning supple tyre



Shoe and intermediate press whee

Spreader shoe with wide press wheel for sowing on 67 mm beds



Narrow pointed shoe with long wings



Narrow shoe with rounded tip, short wings



Narrow shoe with rounded tip, lonaer winas



Flat steel 250x105 wheel



Flat self-cleaning 250x145 wheel

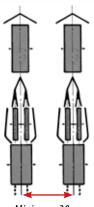


# MS C METERING UNIT

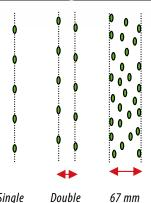
The MS C unit can be converted into a MS A unit by replacing the shoe and the disc and removing the 2nd press wheel and the 2nd selector.



### Inter-row spacings



Minimum 20 cm



Single Double line lines 50 or 70 mm

### Planting method

### Standard equipment

- Adjustable clod remover
- Front self-cleaning 300 x 100 wheel
- Clod removers for double row shoe
- Double row shoe 70 mm spacing (50 mm on option)
- Double narrow intermediate stainless steel press wheels with plastic scrapers and adjustable pressure springs
- Intermediate scrapers individually adjusted and retracted
- Rear cage wheel 250 x 120

Weight (standard metering unit only): 57 kg

### Additional equipment

strip

Shoe and intermediate press wheel



250x120 cage wheel with flat profile

Rear wheel



Flat steel 210x100 or 250x105 wheel



Self-cleaning tyre for rear cage wheel 250x120



Flat self-cleaning 250x145 wheel



Intermediate press wheel with self-cleaning supple tyre



Double lines shoe with press wheels for planting on double lines of 50 mm



Flat steel 250x105 wheel



Spreader shoe with wide press wheel for sowing on 67 mm beds



Spreader shoe with wide press wheel for sowing on 100 mm beds (consult us)



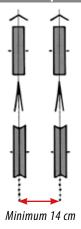
Flat self-cleaning 250x145 wheel

# MS

# MS B AND B2 METERING UNITS



### Inter-row spacings



### Planting method



Shoe and intermediate press wheel

### Standard equipment

- Clod remover
- 2 Front self-cleaning 285 x 65 wheel
- 3 Narrow pointed shoe with short wings
- Narrow intermediate stainless steel press wheel with plastic scraper and adjustable pressure spring (not compatible with the MS B metering unit)
- Intermediate scraper (not compatible with the MS B metering unit)
- 6 Rear cast iron concave wheel with self-cleaning tyre

Weight (standard metering unit only): 46 kg

### Additional equipment



Rear wheel

Rear concave wheel





Narrow pointed shoe with long wings



Shoe with rounded tip and longer wings

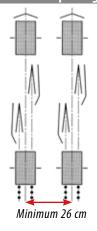


Front stainless steel wheel

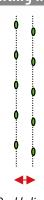
# MS D AND D2 METERING UNITS



### Inter-row spacings



### Planting method



Double lines 80 to 110 mm


Shoe and intermediate press wheel

### Standard equipment

- Adjustable clod remover
- Front self-cleaning 250 x 170 wheel
- 3 Narrow pointed shoe with short wings
- Narrow intermediate stainless steel press wheel with plastic scraper and adjustable pressure spring (not compatible with the MS D metering unit)
- 5 Intermediate scrapers individually adjusted and retracted
- Front self-cleaning 250 x 170 wheel

Weight (standard metering unit only): 79 kg

### Additional equipment



Flat steel 250x170 wheel

Rear wheel



Cage wheel 250x170




Intermediate press wheel with selfcleaning supple tyre (not compatible with the MS D metering unit)



Narrow pointed shoe with long wings



Shoe with rounded tip and short wings



Shoe with rounded tip and longer wings



Flat steel 250x170 wheel



# THE FRAME COMPONENTS

The MS planters are equipped with TIP 5" frames. This type of frame, together with the unit fixing system and the planter components, offer a vast choice of assembly configurations, row spacings and equipment.

### Assembly of the units with clamps



The assembly of the units with clamps ensures a reliable and solid fixing of the units. If necessary, the units can be moved in order to modify the inter row spacing by loosening the clamps.

This method of fixing excludes the risk of the metering unit sliding sideways when working.



### 1

### Wheel units with adjustable height

On the MONOSEM planters, all the wheels drive the seed discs. This system ensures a smooth drive and so a better planting regularity.

Three types of wheel units are offered. All are equipped with a slip clutch for a smooth drive of the seed discs in irregular ground conditions. The wheel units have a system of height adjustment and are offered with narrow (500 x 15) wheels (except adjustable wheel unit with screw).



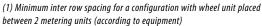
Adjustable wheel unit with 500 x 15 wheel Minimum inter-row spacings (1) : 36 cm Wheel clearance: 25 cm

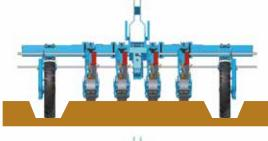


Adjustable wheel unit with 500 x 15 wheel and integrated metering box Minimum inter-row spacings (1): 43 cm Wheel clearance: 25 cm



Adjustable wheel unit with 6,5 x 80 x 15 wheel Minimum inter-row spacings (1) : 45 cm Wheel clearance: 19 cm







The wheel units that can be adjusted in height enable planting on flat ground or on ridges.



Safety clutch





# **MONOSE**

Seed spacing gearbox According to the required inter row spacing, the MS planters are equipped with a central or rear seed spacing gearbox or a gearbox integrated into the wheel unit. These gearboxes have 16 ratios for precise adjustment of the seed population.

### Platform (option)



A planting inspection platform is available on option on the MS planters. This platform, of 2m70 wide, is equipped with a safety handrail.

### Row markers (option)

The MS planters can be equipped on option with row markers. Different models are available according to the types of folding and width of the planter.



Manual row marker with shoe



Hydraulic row marker with disc (version with shoe also available)



Hydraulic folding row marker with disc for folding frame (different models depending on the frame)



Central seed spacing gearbox Minimum inter-row spacings (1): 33 cm



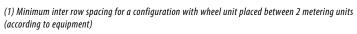
Rear seed spacing gearbox Minimum inter-row spacings (1): 20 cm



The MONOSEM turbofans are silent, reliable, high performing and ensure a regular vacuum for optimal operating of the seed discs. Our standard turbofans have 19 outlets and are driven by PTO at 540 rpm. On option, they can be driven by PTO at 450 rpm and 1000 rpm and also by hydraulic motor. An universal joint is also proposed on option.



Seed spacing gearbox integrated into the wheel unit Minimum inter-row spacings (1): 43 cm

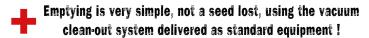




### Vacuum cleaner

Turbofan

The MS planters are delivered with a vacuum cleanout sytem which easily and rapidly retrieves all the seeds left in the bottom of the metering boxes. All the seeds are retrieved in a transparent container.





# THE RIGID FRAMES

MS A Planter - Double bar rigid frame - 3 x 6 rows with Microsem



### The rigid Monobar frame

The rigid Monobar frame can be equipped with a bar of 2m up to 3m80. This simple and economic frame can receive up to 12 metering units.

The reduced overhang and weight enable it to be hitched up behind relatively light tractors.




### The rigid Monoblock frame

The rigid Monoblock frame can be equipped with a bar of 3m up to 4m50. This frame is particularly suitable for a fertilizer attachment.



### The rigid Double bar frame

The rigid Double bar frame has a robust and versatile design. The double bar enables a length of bar up to 8m40, i.e. 24 metering units. This frame can also be equipped with fertilizer attachments and also an integrated transport carriage for lengthways transport.



Just given as a quide. For other models, please consult us.

Number of « drive » wheel units

Number of seed spacing gearboxes

Transport width (with transport carriage)



2

1

1

2

1

2

1

A lengthways transport carriage is available for wideconfiguration planters. This transport carriage has a manual or hydraulic wheel lift.









MS C Planter - Monobar rigid frame - 2 rows



MS A Planter - Monoblock rigid frame - 4 rows with fertilizer and Microsem

			gid ock 125		Rigid Double bar				
3 m 50	3 m 80	3 m 00	4 m 50	5 m 70	6 m 60	8 m 40			
9	12	9	12	12	18	24			
Depending on the metering unit									
2	2	2	2	2	4	4			
1	1	1	1	1	1	2			
-	-	-	-	2 m 50	2 m 50	2 m 50			



MS A chicory Planter - Double bar rigid frame - 18 rows with Microsem and transport carriage



MS A Planter - Monobar rigid frame - 5 rows with Microsem



MS A Planter - Monobar rigid frame - 3 x 3 rows

# THE FOLDING FRAMES



### The Monobar Compact floating folding frame

The floating folding Compact Monobar frame can be equipped with up to 18 metering units. It's folding system makes travelling on the road easier. It's floating wings ensure a perfect following of the ground contours. It's reduced overhang and it's weight mean that it can be hitched up on relatively light tractors.






### The Double bar floating folding frame

The floating folding Double bar frame can be equipped with up to 24 metering units. It's folding system makes travelling on the road easier. It's floating wings ensure a perfect following of the ground contours.

Frames	Compact folding
Length of bar	5 m 80
Maximum number of metering units	18
Minimum inter-row spacings	
Number of « drive » wheel units	4
Number of seed spacing gearboxes	3
Transport width	3 m 50 (1)

Just given as a guide. For other models, please consult us. (1) Depending on inter-row spacings and equipments

### OUND CONTOURS! A PERFECT FOLLOWING OF THE



The Compact or Double bar folding frames have independant wings with wheel units. This feature enables a perfect following of the ground contours. In headlands or to finish off a parcel, it is also possible to lift one or other of the wings (or the 2), automatically stopping the seed metering.







Monobar frame	Double bar folding frame								
6 m 30	6 m 00	7 m 00							
18	18	24							
Depending on the metering unit									
4	4	4							
3	3	3							
3 m 50 (1)	3 m 50 (1)	3 m 70 (1)							



MS A chicory Planter - Double bar folding frame - 18 rows



MS A Planter - Double bar folding frame - 3 x 8 rows



MS D2 Planter - Double bar folding frame -  $3 \times 4$  double rows with Microsem



 $MS\ C\ Planter$  - Double bar folding frame - 3 x 4 rows with Microsem



MS C Planter - Compact folding frame - 3 x 4 double rows

# THE FERTILIZERS

For localized fertilizing during planting, MONOSEM offers hoppers of different capacities and a number of outlets suited to your planter.

### Hoppers

On the MS planters, MONOSEM offers plastic hoppers available in three capacities:

- 85-litre hopper with 1 outlet
- 175-litre hopper with 2 or 3 outlets
- 270-litre hopper with 3 outlets

The fertilizers can be assembled on the rigid Monoblock or Double bar frames.



### Adjustment of the fertilizer

The adjustment of the quantity of fertilizer during planting is made using a gearbox with 12 ratios. The chart delivered with the fertilizers enables a rapid adjustment of the dose.




### Fertilizer tines

The fertilizer product is spread by tines with knives. These tines have a spring safety system and can be adjusted in height.





### Metering by auger



The metering by auger (1), associated with agitators (2), ensure a regular dosing of the fertilizer.

These augers in stainless steel are proposed with different pitches to meter exactly the required quantity.

The «Standard» augers (A) are in blue and meter 75 to 325 kg/ha of fertilizer for an inter row spacing of 40 cm.

The «High output» augers (B) are in red and meter 150 to 650 kg/ha of fertilizer for an inter row spacing of 40 cm.

	Inter row spacing under 40 cm	Inter row spacing over 40 cm					
Capacity	Capacity according to the number of rows and the inter row spacing						
Configuration	2 outlets per row	1 outlet per row					
Output	75 to 325 kg/ha at 40 cm inter row spacing with standard auger	150 to 650 kg/ha at 40 cm inter row spacing with standard auger					
Type of frame	Rigid Monoblock Rigid Double bar						

Configurations and outputs given as a guide. Please consult us.




# THE MICROSEM



Whether for insecticide or helicide, the Microsem system with auger ensures a regular metering of microgranules. Its simple design enables an easy and reliable use. Multi-purpose, the Microsem is compatible with the majority of microgranulate products on the market (insecticides, helicides,...).

### **Insecticide Microsem**



The principle of the Microsem metering resides in the auger system. The microgranules contained in the hopper are taken up by 2 augers (1). The agitators (2) enable a regular feed of these augers. A finger wheel (3) then spread the product uniformly in the chutes (4).

### Adjustment of the Microsem



The adjustment of the microgranulators is made using a 3-level gearbox. It offers a wide range of adjustments (40 ratios) to meet with the majority of requirements.



### Chutes



The insecticide Microsem tube (5) is placed just behind the shoe so as to distribute the product in the planting line.

### **Emptying of the hoppers**



The capacity of the Microsem hoppers is 20L.
The trapdoors (6) and the chute (7) enable simple and easy emptying of the remaining product.

# HECTARE COUNTERS AND SEED MONITORS

Specialist in precision planters, MONOSEM offers a wide range of seed monitors. From the simple checking of the seed drop to the counting with indication of the distance between seeds, you will find the monitor suited to your requirements.





		Electronic	Seed monitors							
Func	tions	hectare counters	CS 10	CS 30 Classic	CS 30 Comfort	ECU S7000				
Seed drop con	trol row by row	-	•	•	•	•				
Alarm if	no seed	-	•	•	•	•				
Stop	alarm	-	•	•	•	•				
Alarm program	mable threshold	-	-	•	•	•				
Working spe	ed by sensor		-	•	•	-				
Working sp	Working speed by radar			O	O	•				
Total s	surface		-	•	•	•				
Partial	surface		-	•	•	•				
Average p	oopulation	-	-	-	•	•				
Distance be	tween seeds	-	-	-	•	•				
Maximum number	A, B or B2 metering units	-	16	16	18	32				
of rows	D or D2 metering units	-	8	8	9	16				
Seed popula	ation control	-	-	-	-	<b>O</b> Hydraulic				
ISOBUS compat	ible (ISO 11783)	-	-	-	-	•				





The monitor sensors are placed under the metering boxes, inside the shoes. A light beam checks the seed passage, even the smallest of seeds.

• : Standard • : On option - : Not possible

Seed monitors and Seed-Drive are not compatible with the MS C metering units (double shoes and broadcasting shoes).

### Seed-Drive hydraulic control

The Seed-Drive hydraulic control of the seed population replaces the planter seed spacing gearbox(es) by several hydraulic motors which drive the seed discs. This system offers the possibility of non-stop modulating of the seed population directly from the tractor cab with the TOUCH Mini or TOUCH terminal or an other ISOBUS compatible terminal.





# TECHNICAL FEATURES

### MS MODELS

Frames						Rig	jid fran	nes					Folding frames				
Fra	imes	Monobar				Monoblock 125 Double bar			Compact Do		Doub	Double bar					
Wi	idth	2 m 00 2 m 20 2 m 60 3 m 00 3 m 50 3 m 80			3 m 00	4 m 50	5 m 70	6 m 60	8 m 40	6 m 00	6 m 30	6 m 00	7 m 00				
	ort width transport carriage)	2 m 00 -	2 m 20 -	2 m 60 -	3 m 00 -	3 m 50 -	3 m 80 -	3 m 00 -			6 m 60 (2 m 50)			4 m 10 -	3 m 50 -	3 m 70 -	
	MS A Metering Unit	6	7	8	9	9	12	9	12	18	18	24	18	18	18	24	
Maximum	MS B or B2 Metering Unit	8	10	12	12	16	16	16	(2)	24	30	(2)	(2)	(2)	24	(2)	
number of rows (1)	MS C Metering Unit	6	7	8	9	9	12	9	12	18	18	24	18	18	18	24	
	MS D or D2 Metering Unit	4	5	6	6	8	8	6	(2)	12	12	(2)	-	-	12	(2)	
Turbofan  Drive by PTO — 540 rpm in standard version, 450 or 1000 rpm on option Hydraulic drive on option. Universal joint on option					1												
Ту	/res			2 x (50	0 x 15)			2 x (50	0 x 15)	4 :	(500 x 1	15)	4 x (50	00 x 15)	4 x (50	4 x (500 x 15)	
Seed spacing gea	arbox (16 settings)	1	1	1	1	1	1 (or 2)	1	1	1	1 (or 2)	2	3	3	3	3	
Hydraulic ı	row markers	o	o	0	0	0	0	0	0	0	0	0	•	•	•	•	
Fert	tilizer	-	-	-	-	-	-	0	0	0	0	0	-	-	-		
Mici	rosem	0	0 0 0 0 0 0				0	0	0	o	0	0	0	0	o		
Hectare	counter	0	0 0 0 0 0 0				0	0	0	0	0	o	o	0	o		
Seed n	nonitors	0	0 0 0 0 0 0				0	0	0	o	0	0	o	o	o		
Light	ing kit	0	o	0	0	o	0	0	o	0	o	0	o	o	o	o	
Weight f	rame only	290 kg	295 kg	320 kg	325 kg	365 kg	410 kg	550 kg	580 kg	700 kg	750 kg	1305 kg	1150 kg	1300 kg	1220 kg	1260 kg	

• : Standard

O: On option

- : Not possible

(1) : Just given as a guide

(2) : Consult us



### Re-sale value

The re-sale value gives a good indication of the quality of a product and its suitability to the market. So when you decide to sell your MONOSEM planter, you will appreciate its high re-sale value.

### **MONOSEM** quality

The quality has always been a main concern of MONOSEM. This is why when manufacturing the greatest care is taken in the quality control of the products.

### **Advice**

The MONOSEM partners are specialists qualified to inform you on planting and help you out with solid advice.

### The experience

Throughout the world, quality and reliability are often associated with MONOSEM. This is the result of a certain know-how gained in over 70 years of experience in agriculture.

### Spare parts

Our spare parts department have available a large stock of original spares and accessories. So even after several years you will be sure to find the parts you require at your MONOSEM partners.



Multi-purpose pneumatic Monoshox NG Plus M planter with discs

Multi-purpose pneumatic NG Plus 4 planter with discs

Special pneumatic « low-till » planter Monoshox NX M with discs

Multi-purpose pneumatic planter with NC shoes

Special vegetable planter for mini-seeds MS

Mechanical planter for pelleted sugarbeet MECA V4

SCD and Multicrop cultivators



# **MONOSEM**

The precision Planter specialist

### Distributor

### **COMPAGNIE COMMERCIALE RIBOULEAU**

15, rue Beaujon - 75008 PARIS - FRANCE

### **RIBOULEAU MONOSEM**

Factories — Technique - Research - Information 12, rue Edmond Ribouleau — 79240 LARGEASSE France

TEL. 00 33 5 49 81 50 00 - FAX 00 33 5 49 72 09 70



All the data concerning the equipment, the general appearance, the weight and dimensions are current at the date of printing and vary according to countries. They may be modified without previous notice.

This brochure cannot be considered as a binding document. Your Monosem partner will not hesitate in informing you of any possible changes.

In order to illustrate this brochure, certain safety housings and mechanisms may have been removed.

Apart from this particular case and complying with the recommendations in the manual, these must remain fitted.

Réf.: 90300EN - 07/18